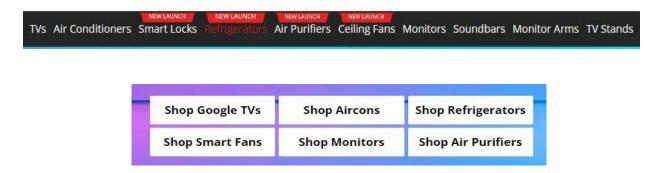
PRISM+ Gift Card Step-by-Step Guide

How do I redeem my PRISM+ Gift Cards?

You may refer to the following **Step by Step Guide on how to redeem the gift cards**:

Step 1: Browse Products to Purchase



Step 2: Select Product & Identify Website Promotion

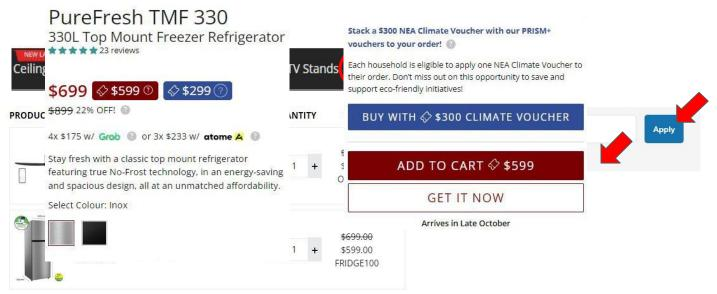
Selected products may come with PRISM+ website promo vouchers such as "FRIDGE100", an additional \$100 discount off for the PureFresh TMF330







Step 3: Add to Cart

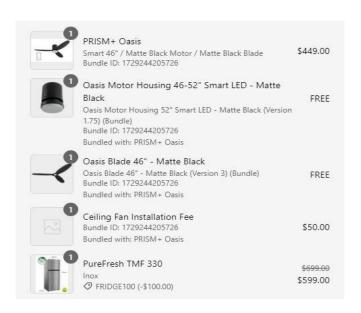


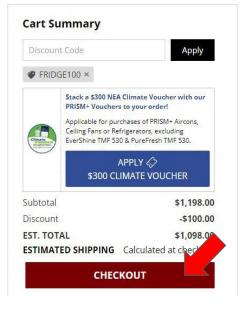
Step 4: Head to Shopping Cart and Click Check Out

Step 5: Apply All Identified PRISM+ Promo Voucher

**Do take note that Aircon Purchases have to be standalone as their Promo Vouchers are

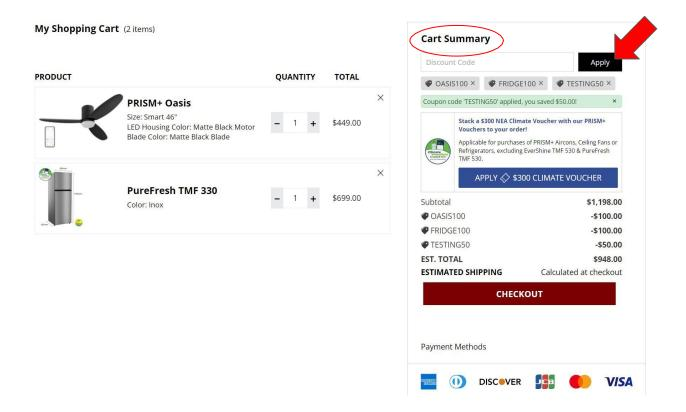
NOT stackable with other product categories.





Step 6: Apply Gift Card Code

*Do apply ALL the codes on the "Cart Summary" page before checkout



Q10: What should I do if I have more questions?

A: You may refer to the following links for further inquiries related to

Terms of Service: https://prismplus.sg/pages/terms-of-service

Warranty Policy: https://prismplus.sg/pages/warranty-terms

Alternatively, you can contact PRISM+ customer support team here:

https://prismplus.sg/pages/contact-us